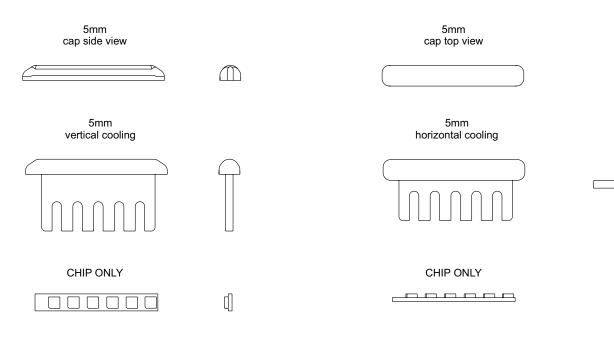

Professional Lighting Systems



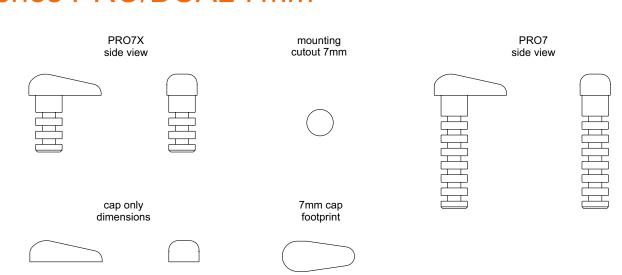
Series BAR/DUAL 5mm



Series SLIM 7mm



Series PRO/DUAL 7mm



Series MINI 8mm

8mm cap style



8mm footprint



8mm cap side view



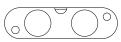
8mm cap side view



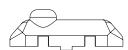
8mm DUAL cap style



8mm DUAL footprint



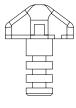
8mm DUAL cap side view



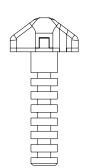
8mm DUAL cap side view



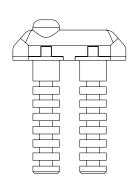
8mm X-size front view



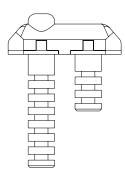
8mm standard size front view



8mm PRO size front view



8mm DUAL size front view



Series SLIM 10mm

10mm cutout for internal mounting

10mm cutout for external mounting flange size



10mm cap side profile

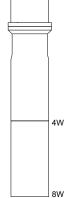


cap-size for external mount profile extension



10mm cap with profile extension side view





CSD e.U.

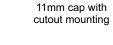
WWW.UNILIGHT.AT

Series PRO 11mm



11mm cap

outline



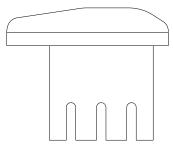




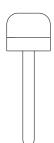









front view 4W version



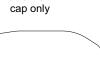
side view 8W version





minimum surface/body cutout 8W version

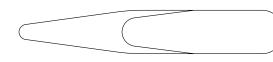




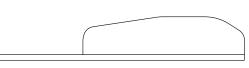




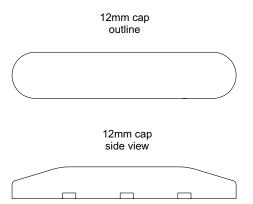


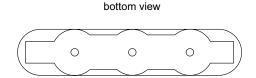






Series BAR12mm



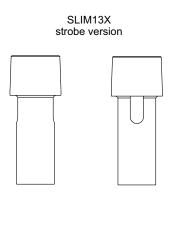


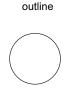
12mm cap

Series RND 12mm

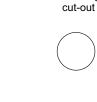


Series SLIM13

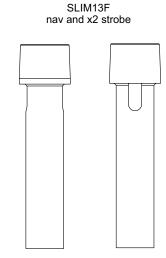




cap



mounting



Professional Lighting Systems

Series RND 10/24mm





10mm cap for internal mounting







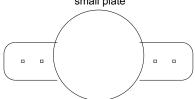
drill dimensions small plate



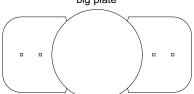
drill dimensions big plate




drill dimensions small plate



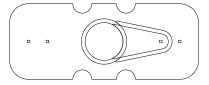
drill dimension big plate



DUAL 10mm with mounting plate



dimension with big plate profile extension



Series CUBE/DUALCUBE 15mm

minmum cap-size internal mounting



cap-size for external mounting small plate



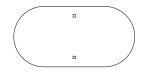
external mounting big plate



minmum cap-size



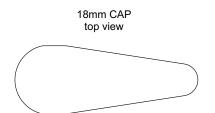
external mounting small plate



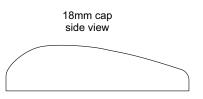
external mounting big plate



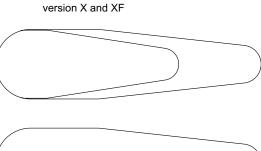
Series PRO 18mm

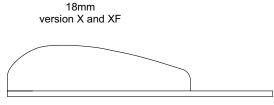


18mm



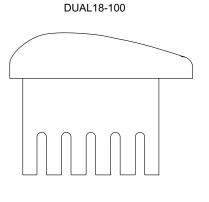




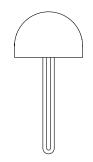


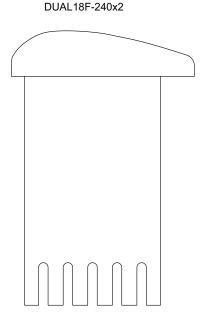


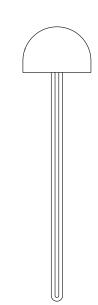




PRO18-050x2





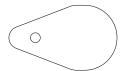


mountig cut-out

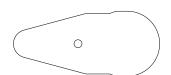
mountig surface

Series PRO 16mm

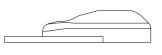


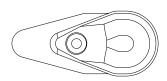


minmum cap-size internal mounting



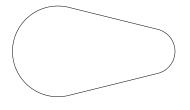
mechanical dimensions





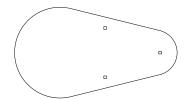
Series PRO/DUAL 24mm

minmum cap-size internal mounting

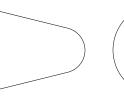


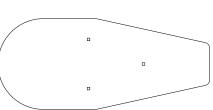
minmum cap-size internal mounting

drill dimensions

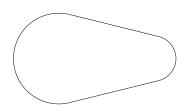


drill dimensions

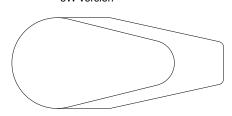




external mounting 4W version




external mounting 8W version




Series DUAL 24mm

minmum cap-size internal mounting



cooling plate external mounting



Series FLAT

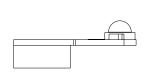




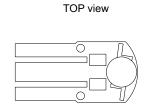
SIDE view



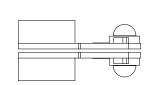
possible heatsink



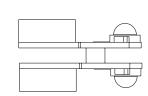
possible heatsink



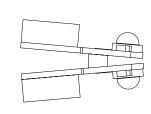




DUAL with heatsink



DUAL with distance



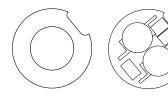
DUAL with inclination

Series GLASS

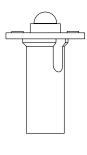
mounting shape 040/080x2



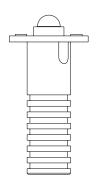
mounting shape 040x2



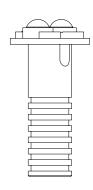




side view 080x2

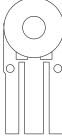


side view 040x2

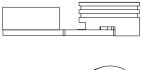


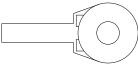
Series SPOTX

SPOT16X FRONT

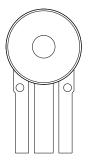


SPOT16X SIDE optional heatsink

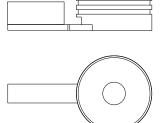




SPOT16X FRONT



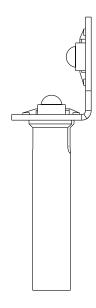
SPOT20X SIDE optional heatsink



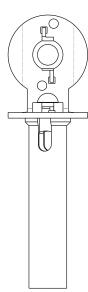
Professional Lighting Systems

Series DUALGLASS





SIDE view 120/120x2 with cut lines



FRONT view 120/120x2



BUILD IN SAMPLE pointing in flight direction



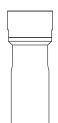
Series SPOT 12mm














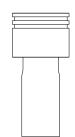
Series SPOT 15mm



outside dimensions



side view short version



Series SPOT 20mm

outside dimensions

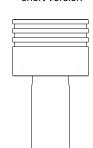
surface/body cutout



side view short version







Series SPOT 22mm





minimum cutout reflector base



surface cutout "drop through"



side view 4W version



minimum cutout 8W heatsink



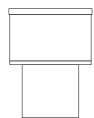
minimum cutout reflector base



surface cutout "drop through"



side view 8W version



Professional Lighting Systems

Series SPOT 22mm

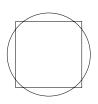





minimum cutout reflector base



surface cutout "drop through"



side view 8x2/12W version

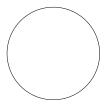


Series SPOT 25mm

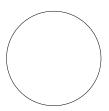
minimum cutout 4W heatsink



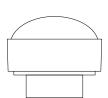
minimum cutout reflector base



surface cutout "drop through"



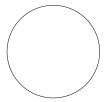
side view 4W version



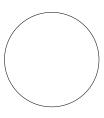
minimum cutout 8W heatsink



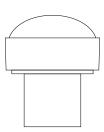
minimum cutout reflector base



surface cutout "drop through"



side view 8W version

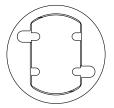


Series SPOT 26mm

SPOT26 top view



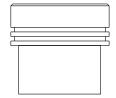
SPOT26X bottom view



SPOT26X side view



SPOT26F side view 8Wx2




WWW.UNILIGHT.AT

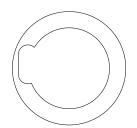


Series SPOT 30mm

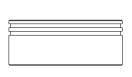
outside shape FRONT



outside shape BACK



side view 040x2



side view 080x2

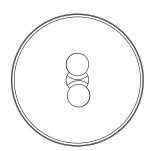


WWW.UNILIGHT.AT

PRINT WITHOUT SIZE ADJUSTMENT, USE 1:1 PRINTING ONLY

Series SPOT 35mm

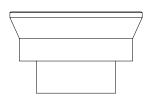
outside shape **FRONT**



side view 040x2



side view 080x2

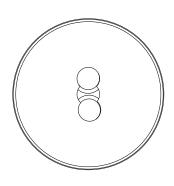


side view 160x2




Series SPOT 40mm

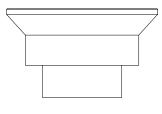
outside shape **FRONT**



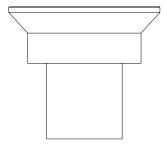
side view 040x2



side view 080x2



side view 160x2

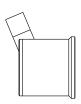


Series SEARCH

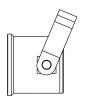




SRC15 LEFT



SRC15 RIGHT



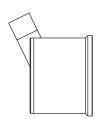
SRC15 3D



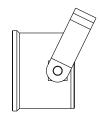
SRC20 FRONT



SRC20 LEFT



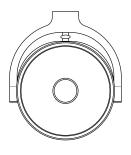
SRC20 RIGHT



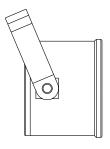
SRC20 3D



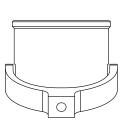
SRC25 FRONT



SRC25 L/R



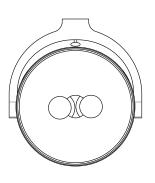
SRC25 TOP



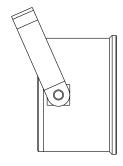
SRC25 3D



SRC30 FRONT



SRC30 L/R



SRC30 TOP



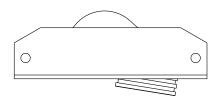
SRC30 3D

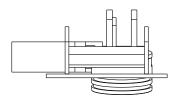


Professional Lighting Systems

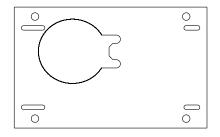
Series FLIP 16mm

NORMAL

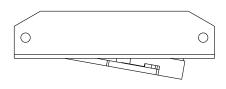


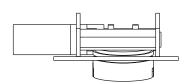


NORMAL MOUNTING PLATE

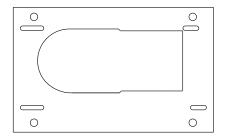


REVERSE





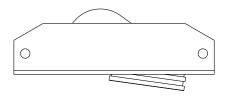
REVERSE MOUNTING PLATE

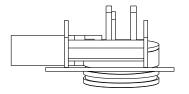


Professional Lighting Systems

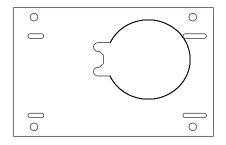
Series FLIP 20mm

NORMAL

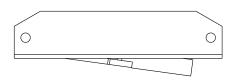


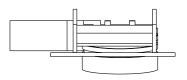


NORMAL MOUNTING PLATE

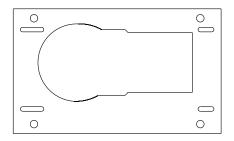


REVERSE





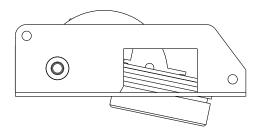
REVERSE MOUNTING PLATE

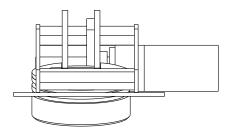


Professional Lighting Systems

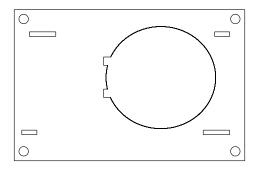
Series FLIP 26mm

NORMAL

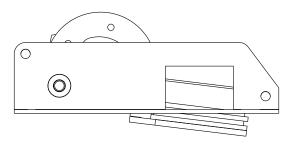


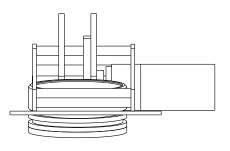


NORMAL MOUNTING PLATE

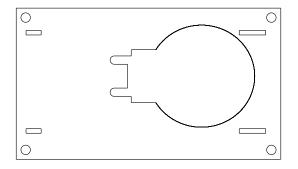


REVERSE





REVERSE MOUNTING PLATE

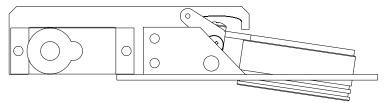




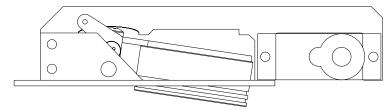
Professional Lighting Systems

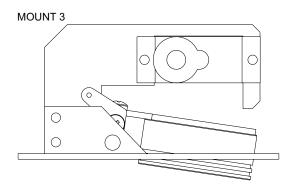




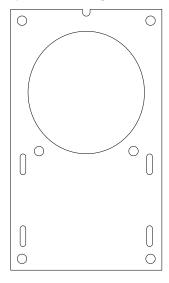


MOUNT 2



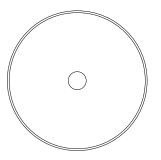


optional mount flange

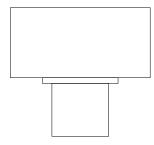


Series SPOT 36mm

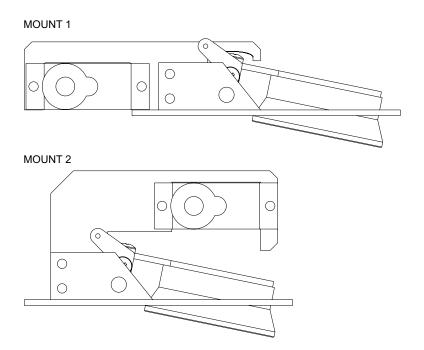
outside shape FRONT

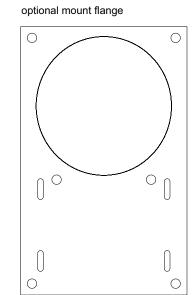


outside shape SIDE



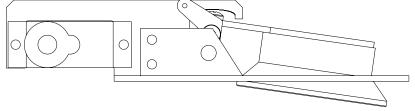
Series FLIP 35mm



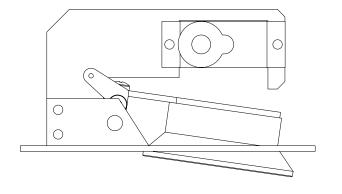


Series FLIP 40mm





MOUNT 2



optional mount flange

